

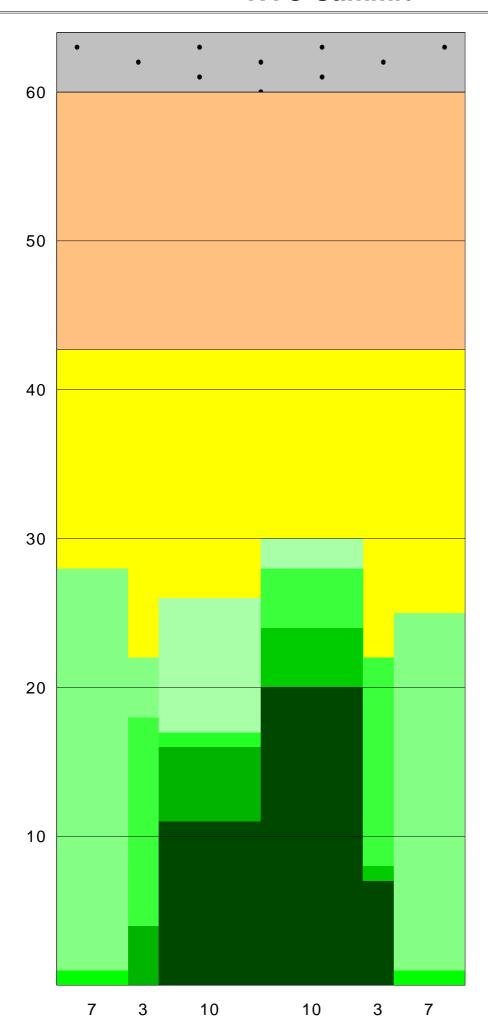
GRAFICOS ACEITADO

DIVISIÓN HONOR FEMENINA

BOWLING OZONE TORREVIEJA

HVO Summit





Graph layers :

- ⊠ Oil Pass 1 Forward
 ⊠ Oil Pass 1 Reverse
 ⊠ Oil Pass 2 Forward
 ⊠ Oil Pass 2 Reverse
 ⊠ Stripping

HVO Summit



Name	WorldCup2018							
		Pass 1		Pass 2				
BUFFER	Mode:	Do	uble	Do	ouble	Short Run Mode		
		Forward	Reverse	Forward	Reverse	Turn-around	Off	
	Distance - Ft.	42.5	42.7	23.0	26.0	Distance	0.0	Ft.
						Stripping		
OIL	Mode :	Do	uble	Do	ouble	Mode	Full	
	Distances - Ft.	Forward	Reverse	Forward	Reverse	Start	0.0	Ft.
	left outside :	28.5	0.0	1.0	0.0	Cleaner Pad Distance	61.5	Ft.
	left track :	22.0	18.0	4.0	0.0	Vacuum	On Start	
	left inside :	11.0	26.0	17.0	16.0	Cleaner Flow		
	right inside :	28.0	30.0	20.0	24.0	In oil		%
	right track :					Back lane	100	%
	right outside :	22.0	22.0	7.0	8.0	Baokiano	100	/0
	rigini outside .	25.5	0.0	1.0	0.0			
Т	ransfer Rate %	80	55	100	85			
SPEED S	ETTINGS:	Pass 1		Pass 2	_	1		
		Forward	Reverse	Forward	Reverse			
	Travel	High	High	High	High			
	Condition	High	High	High	High			
	Strip	Medium						



GRAFICOS ACEITADO

DIVISIÓN HONOR MASCULINA

BOWLING ILUSIONA PATERNA

2015 European Champions Cup

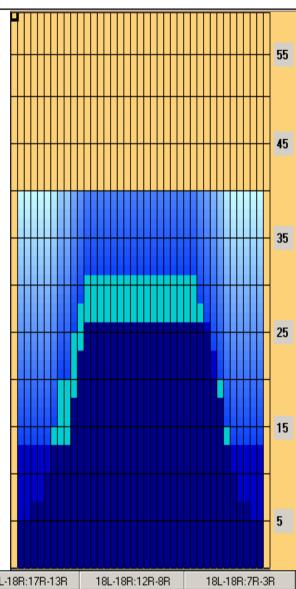


Oil Pattern Distance: 40 Feet **Reverse Brush Drop:** 32 Feet Oil Per Board: 50 uL 17.75 mL 9.05 mL 26.8 mL **Forward Oil Total: Reverse Oil Total: Volume Oil Total:** Forward Boards Crossed: 355 Boards Reverse Boards Crossed: 181 Boards 536 Boards **Total Boards Crossed:**

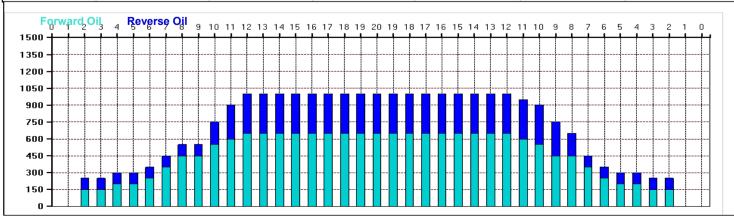
	Start	Stop	Loads	Speed	Crossed	Start	End	Feet	T.Oil
1	2L	2R	3	18	111	0.0	5.1	5.1	5550
2	4L	4R	1	18	33	5.1	7.6	2.5	1650
3	6L	6R	1	18	29	7.6	10.1	2.5	1450
4	7L	7R	2	18	54	10.1	15.2	5.1	2700
5	8L	8R	2	18	50	15.2	20.3	5.1	2500
6	10L	10R	2	18	42	20.3	25.4	5.1	2100
7	111	11R	1	22	19	25.4	28.5	3.1	950
8	12L	12R	1	22	17	28.5	31.6	3.1	850
9	2L	2R	0	22	0	31.6	34.0	2.4	0
10	2L	2R	0	26	0	34.0	40.0	6.0	0

1		Stop	Loads	Speed	Crossed	Start	End	Feet	T.Oil
•	2L	2R	0	30	0	40.0	26.0	-14.0	0
2	12L	10R	1	22	19	26.0	22.9	-3.1	950
3	11L	9R	2	18	42	22.9	17.8	-5.1	2100
4	10L	8R	2	18	46	17.8	12.7	-5.1	2300
5	2L	2R	2	14	74	12.7	8.8	-3.9	3700
6	2L	2R	0	14	0	8.8	0.0	-8.8	0





Item	3L-7L:18L-18R	8L-12L:18L-18R	13L-17L:18L-18R	18L-18R:17R-13R	18L-18R:12R-8R	18L-18R:7R-3R
Description	Outside Track:Middle	Middle Track:Middle	Inside Track:Middle	MIddle: Inside Track	Middle:Middle Track	Middle:Outside Track
Track Zone Ratio	3.03	1.33	1	1	1.18	3.03

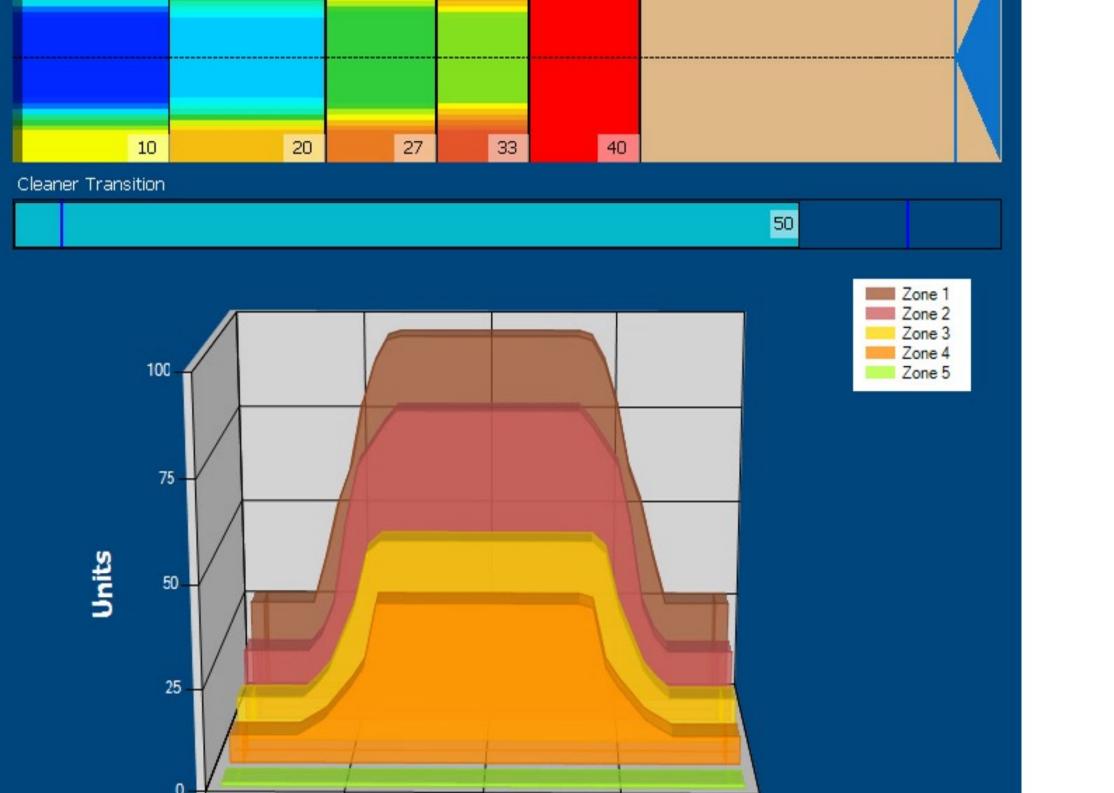




GRAFICOS ACEITADO

1º DIVISIÓN MASCULINA

BOWLING CHAMARTIN MADRID











X AUTHORITY22°

PBA®

PROFESSIONAL SONCERS ASSOCIATION.					Select Machine				
Pattern Ir	formation		Pa	ttern <u>Param</u> e	ters		Supplie	s Informa	tion
Date			Pattern N	umber			Lane Cleane	er	
Pattern Type	Competitiv	e e	Pattern	Name LIGA	NAC 1° 2018	Cle	eane <mark>r Mixture R</mark> ati	o : 1	
Pattern Difficulty	Medium			Mode Cl	ean & Oil	Cleaner	Transition Distanc	e 41	Authority22
Pattern Designer	C.Velasco)	Forward	Speed Heavy	Clean (Envoy)	Cleaner	Spray End Distanc	e 50	▼ voy
ttern Volume (ml)	25,46		Start Cleaner	Spray 0				42	-5 -7 6
Surface I	nformation		Start Squ	ieegee 0			Lane Conditions	er	
Surface Type			Star	t Oiling 6	Note	es		V.	
urface Brand			Split F	Pattern No		67			
Age									
Zone Zone End Distance	5000	20	3 27	33	5 40	6	7	8	
Zone Ratio L R Zone Volume (ml)		4,2 : 1 4,2 : 1 8,58	4,3 : 1 4,3 : 1 3,75	5,4 : 1 5,4 : 1 2,31	1,0 : 1 1,0 : 1 0,00	### : 1 ### : 1 0,00	### : 1 ### : 1 0,00	### : 1 ### : 1 0,00	

ZONE)							7	Pin :	Side	ž.						.,	Bo	ard I	Num	ber								_ 1	0 Pin	Sid	e							
ZONE	L1	L2	L3	L4	L5	L6	L7	L8	L9	L10	L11	L12	L13	L14	L15	L16	L17	L18	L19	C20	R19	R18	R17	R16	R15	R14	R13	R12	R11	R10	R9	R8	R7	R6	R5	R4	R3	R2	R1
1	26	26	26	26	26	26	38	52	61	78	89	95	96	96	96	96	96	96	96	96	96	96	96	96	96	96	96	95	89	78	61	52	38	26	26	26	26	26	26
2	18	18	18	18	18	18	22	30	51	66	71	76	80	80	80	80	80	80	80	80	80	80	80	80	80	80	80	76	71	66	51	30	22	18	18	18	18	18	18
3	11	11	11	11	11	11	14	18	26	34	48	51	51	51	51	51	51	51	51	51	51	51	51	51	51	51	51	51	48	34	26	18	14	11	11	11	11	11	11
4	7	7	7	7	7	7	9	11	15	19	24	40	40	40	40	40	40	40	40	40	40	40	40	40	40	40	40	40	24	19	15	11	9	7	7	7	7	7	7
5	1	1	1	1	1	1	1	1	1	1	1	1	1	1	1	1	1	1	1	1	1	1	1	1	1	1	1	1	1	1	1	1	1	1	1	1	1	1	1

Mode: Clean and Condition

Speed: Max Clean

Start Cleaner Spray: 0 Feet

Start Squeegee: 0 Feet

Start Conditioning: 6 Inches

Split Pattern: No

Zone 1	Avg	Ratio	Zone 2	Avg	Ratio
Left	28.4	3.4:1	Left	18.8	4.3:1
Right	28.4	3.4:1	Right	18.8	4.3:1
Center	96.0	and the second	Center	80.0	m=m
Zone 3	Avg	Ratio	Zone 4	Avg	Ratio
Left	11.6	4.4:1	Left	7.4	5.4:1
Right	11.6	4.4:1	Right	7.4	5.4:1
	51.0		Center	40.0	

Zone 5	Avg	Ratio
Left	1.0	1.0 : 1
Right	1.0	1.0 : 1



GRAFICOS ACEITADO

2º DIVISIÓN MASCULINA

NEW PARK VALLES TARRASA

LLIGA CATALANA



40 uL Oil Pattern Distance: 40 Feet Reverse Brush Drop: 40 Feet Oil Per Board: **Forward Oil Total:** 12.2 mL **Reverse Oil Total:** 10.16 mL **Volume Oil Total:** 22.36 mL 254 Boards 559 Boards Forward Boards Crossed: 305 Boards **Reverse Boards Crossed: Total Boards Crossed:**

	Start	Stop	Loads	Speed	Crossed	Start	End	Feet	T.Oil
1	2L	2R	3	14	111	0.0	3.9	3.9	4440
2	8L	8R	2	14	50	3.9	7.8	3.9	2000
3	9L	9R	2	14	46	7.8	11.7	3.9	1840
4	10L	10R	2	14	42	11.7	15.6	3.9	1680
5	12L	12R	2	14	34	15.6	19.5	3.9	1360
6	15L	15R	2	18	22	19.5	24.6	5.1	880
7	2L	2R	0	22	0	24.6	32.0	7.4	0
8	2L	2R	0	26	0	32.0	40.0	8.0	0
•	←→→	Forwa	ard Re	everse	More				
4	Start	Forwa			More Crossed	Start	End	Feet	T.Oil
1						Start 40.0	End 29.0	Feet	
1	Start	Stop	Loads	Speed	Crossed 0	40.0			0
2	Start 2L	Stop 2R	Loads 0	Speed 30	Crossed 0 15	40.0	29.0	-11.0	600
1 2	Start 2L 13L	Stop 2R 13R	Loads 0	Speed 30 22	Crossed 0 15 38	40.0 29.0 25.9	29.0 25.9	-11.0 -3.1	600 1520
1 2 3	Start 2L 13L 11L	Stop 2R 13R 11R	Loads 0 1 2	Speed 30 22 18	Crossed 0 15 38 42	40.0 29.0 25.9 20.8	29.0 25.9 20.8	-11.0 -3.1 -5.1	T.Oil 0 600 1520 1680 920
1 2 3 4	Start 2L 13L 11L 10L	Stop 2R 13R 11R 10R	Loads 0 1 2 2	Speed 30 22 18 18	Crossed 0 15 38 42 23	40.0 29.0 25.9 20.8 15.7	29.0 25.9 20.8 15.7	-11.0 -3.1 -5.1 -5.1	600 1520 1680

18


2L

2L 8

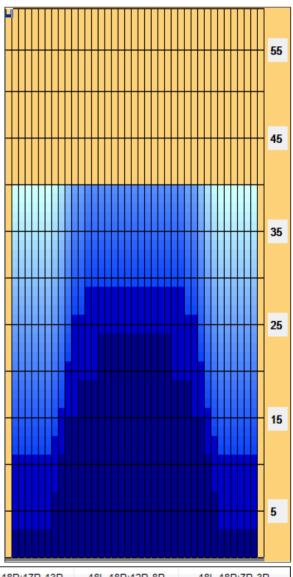
7

2R

Conditioner: Type In or Select One
TransferType: Type In or Select One



Buff



ROUTE 66 - 4345 As one the longest roads in America, so is this pattern the series. At 45 feet in length, and as with most long oil patterns, the optin line is usually one that is closer to the pocket or more towards the inside portion of the lane. The greatest slope of conditioner on the ROUTE 66 is f the 11th board to the 16th board so players should target along this route. Outside of that slope, the pattern is flat so there will be very little room for error. If If you get hip to this tip, take that bowling center trip to get your kic. on ROUTE 66! 4

3.1 -7.6 0.0 -3.1

111 10.7 0 3.1

0

Item	3L-7L:18L-18R	8L-12L:18L-18R	13L-17L:18L-18R	18L-18R:17R-13R	18L-18R:12R-8R	18L-18R:7R-3R
Description	Outside Track:Middle	Middle Track:Middle	Inside Track:Middle	MIddle: Inside Track	Middle:Middle Track	Middle:Outside Track
Track Zone Ratio	3.83	1.53	1.04	1.04	1.53	3.83

